www.traxon-ecue.com





- High quality diffuser with inside lens ensures high uniformity
- Up to 110lm/W
- Strong frame with extrusion aluminum
- IP20 (IP40 for front lighting panel)
- 50,000hrs lumen maintenance -L70@25℃
- 2ft×2ft, 4ft×1ft, 4ft×2ft

Light is uniformity LEDCOMFO® Louver V3 General Edition

Introducing our latest LED backlit louver solution designed specifically for indoor applications.









LEDCOMFO® Louver V3 (General Edition)

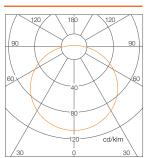


LEDCOMFO® Louver V3 is the latest LED back-lit louver solution for office applications. The newly product design provides high uniformity based on 2ft×2ft, 4ft×1ft, 4ft×2ft size, which available for four kinds of installation including recessed, suspended, PCV, integrated ceiling, fulfilling the different requirements of customers.

Applications

- Offices
- Metros
- Hospitals
- Public buildings

Photometrics



Advantages & Benefits

Comfortable with high uniformity

- High quality diffuser with inside lens ensures high uniformity
- Without flicker
- Up to 110lm/W

Stable performance with safety and reliability

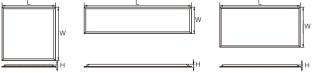
- 1.2KV line to line surge protection
- PF 0.95
- Strong frame with extrusion aluminum
- IP20 (IP40 for front lighting panel)
- 50,000hrs lumen maintenance L70@25°C

Full range to fulfill all applications

- 2ft×2ft, 4ft×1ft, 4ft×2ft
- Recessed, suspended, integrated ceiling, PCV
- **–** 3000K, 4000K, 6500K

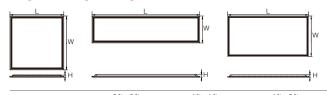
Dimensions





	2ft×2ft	4ft×1ft	4ft×2ft
L	595mm	1195mm	1195mm
W	595mm	295mm	595mm
Н	25mm	35mm	35mm

Integrated Ceiling Mounting



	2ft×2ft	4ft×1ft	4ft×2ft
L	600mm	1200mm	1200mm
W	600mm	300mm	600mm
Н	25mm	35mm	35mm

Product Configurator

LCM LV V3	Dimension	Power	CRI - CCT	Mounting	Pac	king Quantity				
Dimension	Dimension Power		CRI - CCT		Mounti	Mounting		Packing Quantity		
0606 2ft×2ft	34W	34W - 374	0lm@4000K - 2f	t×2ft, 4ft×1ft	830	Ra80, 3000K	(blank)	Recessed/Suspended/PCV	VS8	8pcs - 2ft×2ft
0312 4ft×1ft	60W	60W - 660	0lm@4000K - 4	ft×2ft	840	Ra80, 4000K	IT	Integrated ceiling	VS5	5pcs - 4ft×1ft
0612 4ft×2ft	W08	80W - 880	0lm@4000K - 4	ft×2ft	865	Ra80, 6500K			VS4	4pcs - 4ft×2ft

v1.0 08/23 · Technical data subject to variation and change without notice.

Frequency

50/60 Hz

©2023 Traxon Technologies. All rights reserved. Errors and omission excepted. All images used are for illustrative purposes only and not intended to reflect actual product performance. Official authorized licensee of the OSRAM trademark.

Beam angle

110°

Traxon e:cue

Control

ON/OFF

Voltage

220-240V AC