

____ Quantity:

traxon eccue

Company: Project:

PROPOINT[™] Pixel RGBW Diffused Dome

Date:

The PROPOINT Pixel RGBW Diffused Dome is an AC line powered, high brightness luminaire. The luminaire is controllable via DMX512 with Remote Device Management (RDM). The system is connected using a daisy chain topology, allowing easy installation to form long run lengths. The PROPOINT Pixel RGBW Diffused Dome is ideal for all types of exterior architectural, retail and hospitality applications, providing powerful, vibrant, full-color and white accents and media.

Product Specifications

. (f). (f) 👔 🕞

Model	PROPOINT Pixel Diffused Dome
Light Source	4-in-1 LED cluster ×10
Color Range	RGBW (White CCT – 4000K standard) Other White CCT and RGBA available ¹
Viewing Angle	140°
Luminous Flux	460 lm
Efficacy	22 lm/W
Lumen Maintenance	L ₇₀ @ 25° 81,000 hours
Cover Lens	2.0mm UV stable polycarbonate
Housing	Die Cast Aluminum
Size	144.8 x 81.3 x 119.4mm (5.7" x 3.2" x 4.7")
Weight	1.35 kgs (2.98 lbs.)
Regulatory/Product Certifications	cETLus, CE, FCC, RoHS, REACH, ASTM B117-16, ANSI 3G, IK10
Operating Temperature	-30°C to +50°C (-22°F to +122°F)
Minimum Starting Temperature	-20°C (-4°F)
Storage Temperature	-40°C to +80°C (-40°F to +176°F)
Environment	IP66 Outdoor, suitable for coastal environments
Humidity	85%, non-condensing

Electrical Specifications

Input Voltage ²	100-277Vac 50/60Hz
Power Consumption	20W
Power Factor	≥0.9

System Specifications

Power	AC Line
Control	DMX512, RDM Enabled
Power Supply	Integrated

1. No MOQ required. Please consult regional sales office for pricing and lead time. 2. Auto-switching. Single phase (line, neutral and ground).

LED CH4RACTERISTICS: Because LEDs are semiconductor devices, their performances are subject to inherent variability commonly found in semiconductor industry. To improve consistency in performance across the same product, LED manufacturers "sort" LEDs into bins according to different preset parameters, such as forward driving voltage, illumination, etc. Whereas binning is a sorting function, it is not a correction process. Inherent variability in the manufacture process always results in different binning distributions according to different product of the same product. LEDs and the same products, thereby minimizing output variations within the model range.

As with al electronic devices, LED output degrades over time – a term called lumen depreciation. This also explains why it is nearly impossible to expect photometric performances of two LED products with different service life spans to be the same. The rate of LED degrade is a complicated function involving many factors, such as operating efficiency, duration of continuous operation and, more significantly, environmental conditions (embient temporature for example). If allower, dworfing under optimal operating temperature arrage and with good ventition. LED devices enjoy long service lives over conventional light sources. When using/installing LED devices, care should be taken to ensure that the devices will operate within the operating conditions specified in respective product literature.

Lumen measurement complies with LM-79-08 standard. Lumen maintenance is calculated based on LM-80 compliant measurement

www.traxontechnologies.com www.osram.us/traxon

©2020 TRAXON TECHNOLOGIES - AN OSRAM BUSINESS, ALL RIGHTS RESERVED. TRAXON™ AND TX CONNECT[®] ARE TRADEMARKS OF TRAXON TECHNOLOGIES. U.S. PATENTS, E.U. PATENTS, JAPAN PATENTS, OTHER PATENTS PENDING. SPECIFICATIONS ARE SUBJECT TO CHANGE WITHOUT NOTICE.

PROPOINT[™] Pixel RGBW Diffused Dome

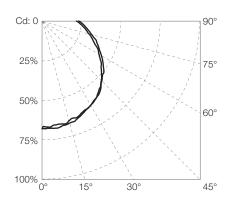
Photometrics

Source Specifications

LED Source	10 4-in-1 RGBW Clusters
Viewing Angle	140°
Cover Lens	Diffused Dome UV stable polycarbonate

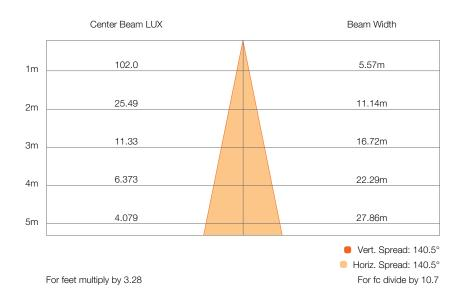
Candela Distribution

Light Output



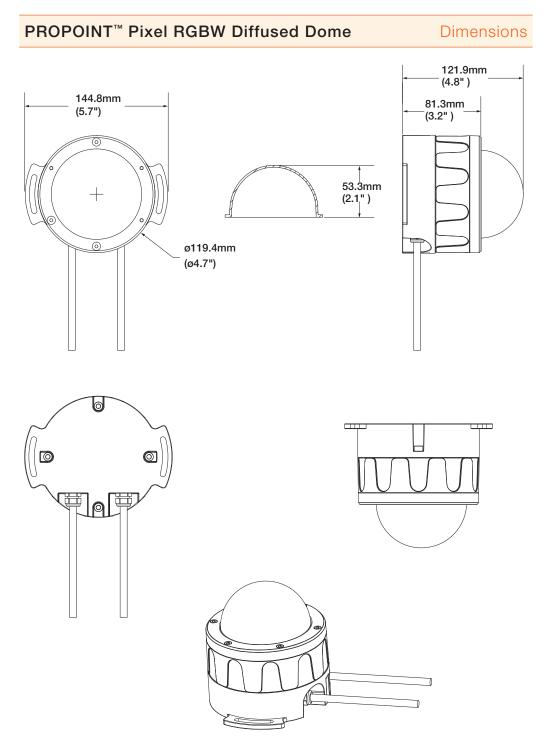
Color Temperature	Luminous Flux (Im)	Candela Distribution @100%	Efficacy (Im/W)
White (full on)	460.99	102.4	22.71
White (RGB off)	155.86	35.16	19.98
RGB	300.4	65.47	19.63
Red	34.37	8.48	7.16
Green	184.56	39.77	23.36
Blue	55.9	11.77	7.08

Illuminance at a Distance



www.traxontechnologies.com www.osram.us/traxon

©2020 TRAXON TECHNOLOGIES - AN OSRAM BUSINESS. ALL RIGHTS RESERVED. TRAXON™ AND TX CONNECT® ARE TRADEMARKS OF TRAXON TECHNOLOGIES. U.S. PATENTS, E.U. PATENTS, JAPAN PATENTS, OTHER PATENTS PENDING. SPECIFICATIONS ARE SUBJECT TO CHANGE WITHOUT NOTICE.



ProPoint Pixel open wire cable lengths

	Power input cable	Data in/out cable (combined)
Cable Length (open wire)	1830mm (72")	1830mm (72")

www.traxontechnologies.com

www.osram.us/traxon

©2020 TRAXON TECHNOLOGIES - AN OSRAM BUSINESS. ALL RIGHTS RESERVED. TRAXON™ AND TX CONNECT® ARE TRADEMARKS OF TRAXON TECHNOLOGIES. U.S. PATENTS, E.U. PATENTS, JAPAN PATENTS, OTHER PATENTS PENDING. SPECIFICATIONS ARE SUBJECT TO CHANGE WITHOUT NOTICE.

PROPOINT[™] Pixel RGBW Diffused Dome System Diagram - PROPOINT Pixel fixtures ship with two Data cabling from DMX source to first fixture and between subsequent cable whips: One cable whip for power PROPOINT Pixel fixtures shall be input, consisting of two wires plus a Cat5e UTP or higher (stranded type ground, and one cable whip for DMX512 RDM input/output. only) or other cable type suitable for DMX communication. Consult DMX No more than (32) fixtures on a single standard for additional guidance. DMX512 link, max 300m total (source to last fixture). PROPOINT Pixel **PROPOINT Pixel PROPOINT Pixel** (Last fixture in line) 120-277V_{AC} (2 Wire + Ground) Line voltage junction box (By others) Data junction box (By others) r DMX512/RDM (1 x twisted pair + 1 shield/commo fixture whip fixture whip fixture whip DMX IN Гомх оот лих оит DMX (4 DMX (DMX) DMX 120 Ohm Resistor 귦 Terminal Blocks (Wago 221-412 or equivalent) To next fixture From power source/ From previous fixture previous fixture From DMX transmitter/ To next fixture previous fixture

General Notes

- All data cabling must adhere to ANSI E1.11-2008 (R2013) Entertainment Technology – USITT DMX512-A, Asynchronous Serial Digital Data Transmission Standard for Controlling Lighting Equipment and Accessories.
- Fixture is RDM capable.
- Fixtures allow a universal input of 100Vac to 277Vac.
- Data termination shall utilize cage clamp terminal blocks, or equivalent.
 Wire nuts are not permissible and will void warranty.
- The method of line voltage termination, both for data and power, is at the discretion of the installing contractor, and/or engineer. Splicing and/or joining of cables must adhere to all applicable electrical codes.
- Cables must be spliced/joined in a weatherproof enclosure/junction box, which is to be properly rated and provided by others.

 Each DMX512 link must be properly terminated to prevent signal reflections.

www.traxontechnologies.com www.osram.us/traxon

©2020 TRAXON TECHNOLOGIES - AN OSRAM BUSINESS. ALL RIGHTS RESERVED. TRAXON™ AND TX CONNECT® ARE TRADEMARKS OF TRAXON TECHNOLOGIES. U.S. PATENTS, E.U. PATENTS, JAPAN PATENTS, OTHER PATENTS PENDING, SPECIFICATIONS ARE SUBJECT TO CHANGE WITHOUT NOTICE.

PROPOINT[™] Pixel RGBW Diffused Dome

Ordering

Model Number

PP .	. X1	. 9	х	Х	Х	0	Х
PROPOINT	Pixel	Control	Color	CCT	Lens		Finish
		9: DMX	1: Static White	3: 3000K	1: Clear Lens		1: Gray
			2: DW	4: 4000K	2: Diffused Dome		2: Black
			4: RGBW	7: 2200K-6500K (DW)	3: Diffused Prism		3: White
			A: RGB		4: Diffused Drum		
					5: Diffused Lens		

Fixtures

Model Number	Description	Item Code
PP.X1.944201	PROPOINT Pixel RGBW Diffused Dome Gray	AM368850055
PP.X1.944202	PROPOINT Pixel RGBW Diffused Dome Black	AM368900055
PP.X1.944203	PROPOINT Pixel RGBW Diffused Dome White	AM368950055

Accessories

Model Number	Description	Item Code
AM243520054	PROPOINT Termination Kit	AM243520054

Our Brands





©2020 TRAXON TECHNOLOGIES - AN OSRAM BUSINESS. ALL RIGHTS RESERVED. TRAXON™ AND TX CONNECT® ARE TRADEMARKS OF TRAXON TECHNOLOGIES. U.S. PATENTS, E.U. PATENTS, JAPAN PATENTS, OTHER PATENTS PENDING. SPECIFICATIONS ARE SUBJECT TO CHANGE WITHOUT NOTICE.

Product Specification